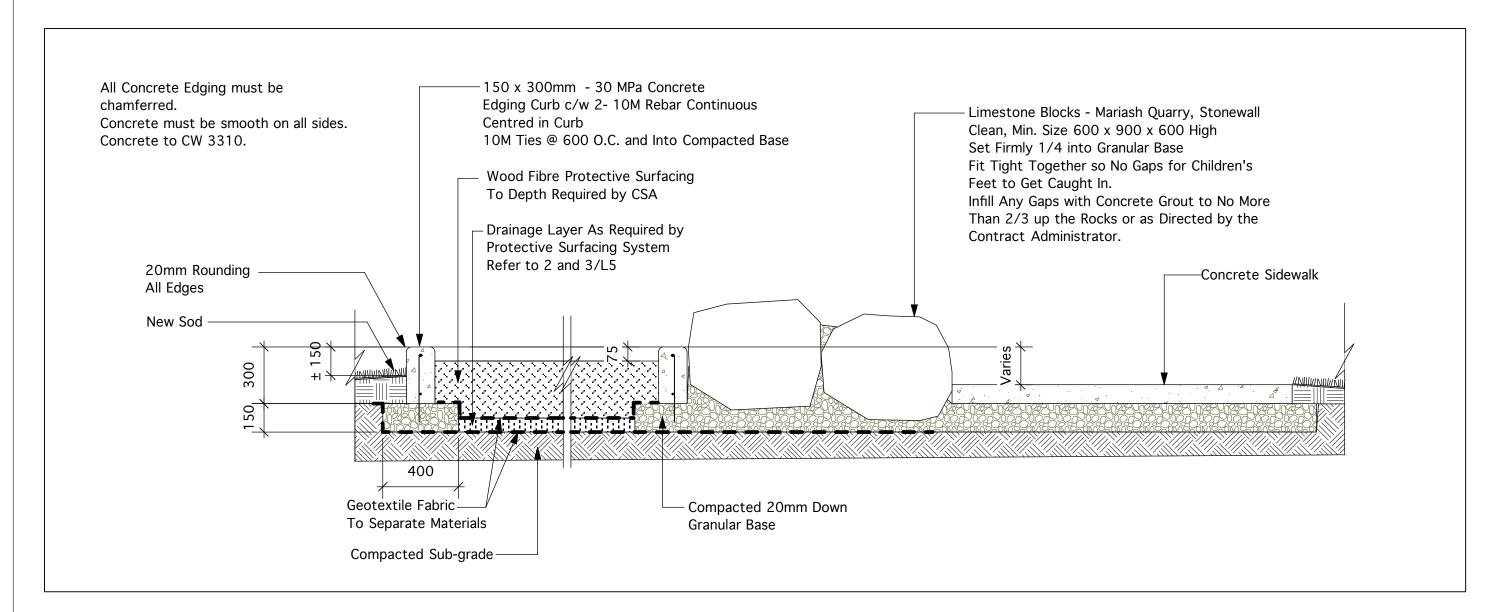
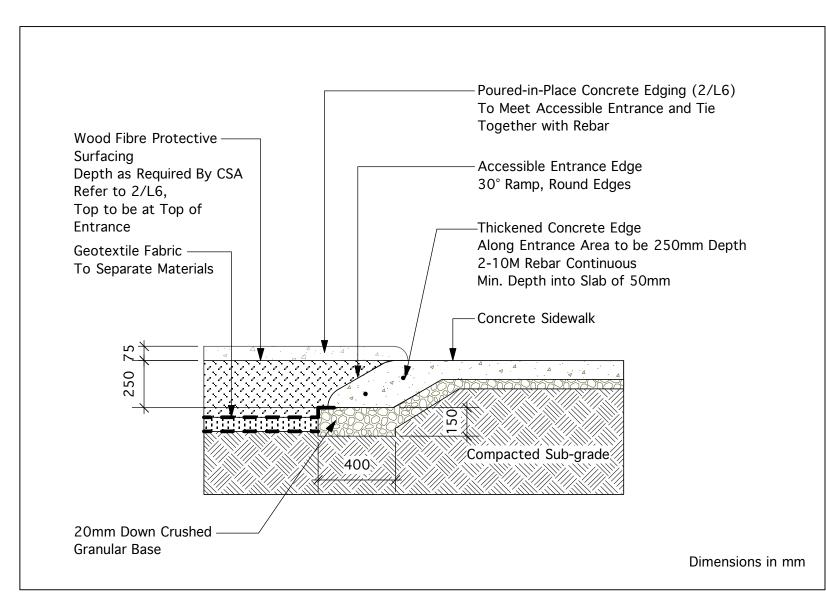



1 PLAYGROUND PLAN

L6 1:100

L6 PLAY EQUIPMENT - LSI DRAWING # 73613-1-3







3 ACCESSIBLE ENTRANCE

Limestone Blocks - Mariash Quarry, Stonewall Clean, Min. Size 600 x 900 x 600 High Set Firmly 1/4 into Granular Base Fit Tight Together so No Gaps for Children's Feet to Get Caught In. Infill Any Gaps with Concrete Grout to No More Than 2/3 up the Rocks or as Directed by the Contract Administrator.

David Wagner Associates Inc. 4 - 430 River Avenue Winnipeg, Manitoba. R3L 0C6 (204) 452-2426

LANDSCAPE ARCHITECTURE • URBAN DESIGN • GOLF COURSE ARCHITECTURE

L6 1:20

2 POURED-IN-PLACE CONCRETE EDGING AND ROCK WORK

TODA ASSOCIATE
LAURIE LAMB WAGNER
member no. 38
Cape al

OO NOT SCALE - DRAWING PLOT MAY NOT BE AT 100%

		RELEASED FOR CONSTRUCTION DATE:		DESIGNED BY
Location of underground structures as shown are based on the best information available but no guarantee is given that all existing utilities are shown or that the given locations are exact. Confirmation of existence and exact location of all services must be obtained from the individual utilities before proceeding with construction.	8			LLW
	7			DRAWN BY LLW
	6			
	5			CHECKED BY
	4			DW
	3			HORIZONTAL SCALE
	2			AS SHOWN

L6

4 ROCK WORK

PLAYGROUND PLANS AND DETAILS

CENTRAL CC / FREIGHT HOUSE PLAYGROUND & SKATEPARK 200 ISABEL STREET WINNIPEG

L6 10 CONSULTANT DRAWING NO. 1304