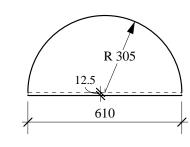


Street Sign w/ Metal Clips

Type B Sign Mounted on Typ. Pole w/ Finial Bracket



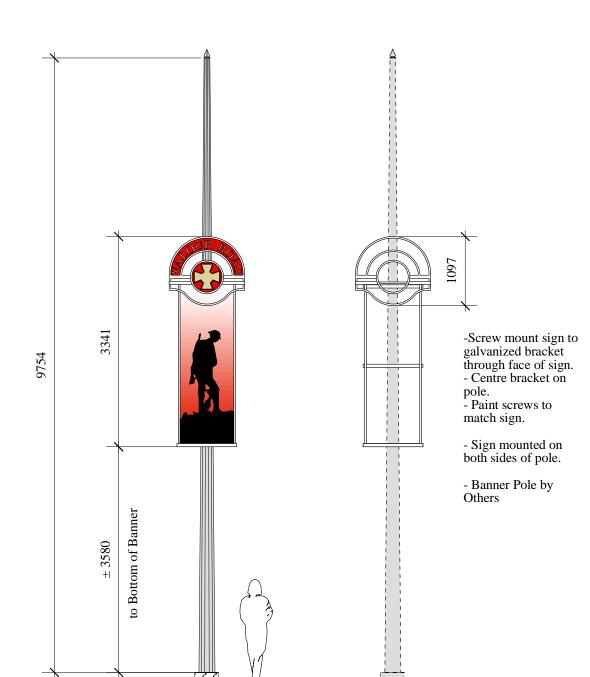
Topper Artwork



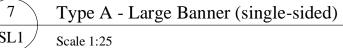
Topper Layout

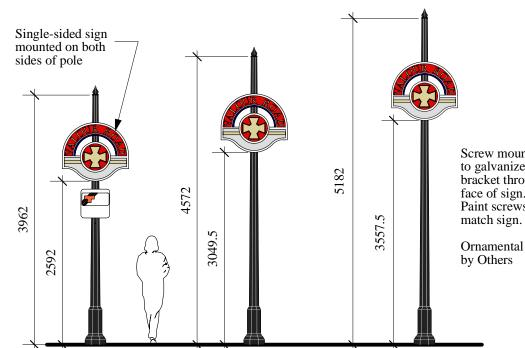
Type B - Medallion Topper (double-sided)

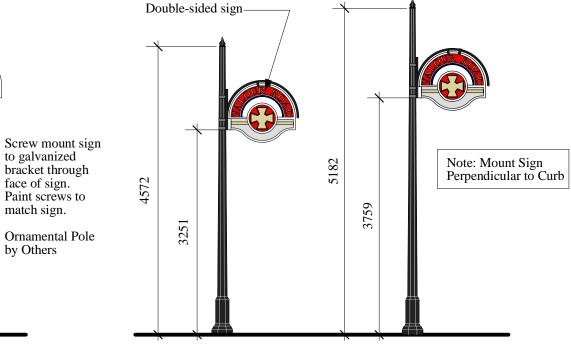
SL1 Scale 1:15











Type C Medallion Sign on Ornamental Pole Type C Medallion Sign Side Mounted on Ornamental Pole SL1 Scale 1:60 Scale 1:60

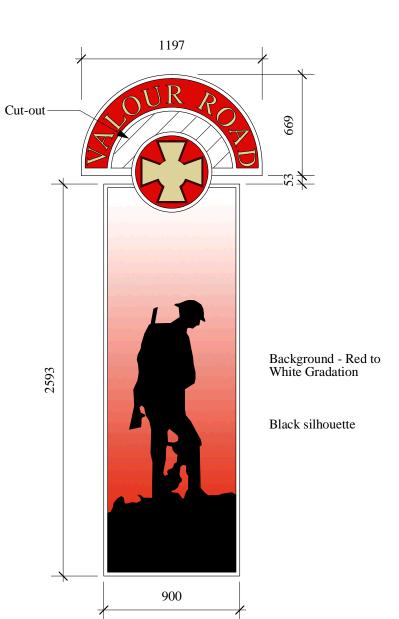
See Detail 5/SL1 Shim to perpendicular

> **Custom Side Mount Bracket** SL1 Scale 1:20

Bracket Plan Detail SL1 N.T.S. 1197

SL1

Custom Side-Mount Bracket







© David Wagner Associates Inc. All rights reserved. All drawings are conceptual in nature. It is to be clearly understood that the author, in producing said drawings, shall not be liable for any and all loss, damage or injury that may result from the drawings themselves, or from the construction work produced from this plan, or from any claims that may result subsequent to the project being constructed and use commencing on the site, whether such claims are brought by persons using the site, or by th owners or others of neighbouring properties.

Should any claim be made directly against the author as a result of the drawings themselves, or as a result of the way in which the project is constructed in accordance with those drawings, or as a result of any loss, injury or damage that may be caused either on the site or outside the boundaries of the property or persons, the author is to be indemnified by the Owners in full, including the costs of defending any actions brought against the author, or the costs of paying any settlement entered into by the author, or settling any judgments made against the author.

No reproductions may be made without the permission of the Landscape Architect and when made, must bear his / her name. Any and all designs herein are the @ property of the Landscape Architect. If stamped and date the designs herein are licenced for construction, once only. All prints to b returned to the Landscape Architect on request.

This drawing shall not be used for building purposes until countersigned by the Landscape Architect.

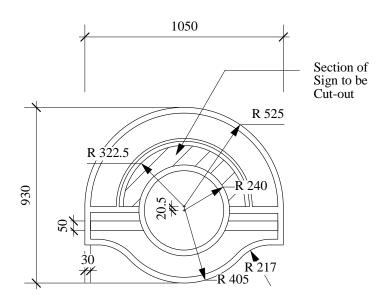
The contractor shall check all dimensions and other data on site and report any discrepancies to the Landscape Architect.

Figured dimensions to be taken in preference to scaled dimens

DATE ISSUED

August 12, 2004

NOTE: DO NOT SCALE - DRAWING PLOT MAY NOT BE AT 100%



-R 550

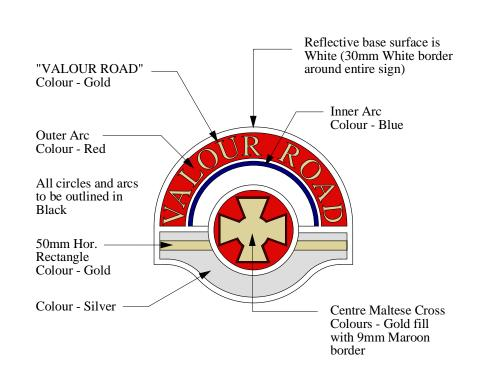
Attach to pole with

Stainless Steel Strap application

Galvanized Steel Bracket:
- hot dip Galvanized to CSAG164

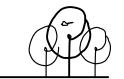
-Hot Apply Protech PS311 Semi-gloss Black 7 to 10 mils dry film thickness:

Bolt through or





Revisions



David Wagner Associates Inc.

4 - 430 River Avenue Winnipeg, Manitoba. R3L 0C6 (204) 452-2426 LANDSCAPE ARCHITECTURE • URBAN DESIGN • GOLF COURSE ARCHITECTURE

SL1 Scale 1:60

Type A Large Banner on Banner Pole

SL1