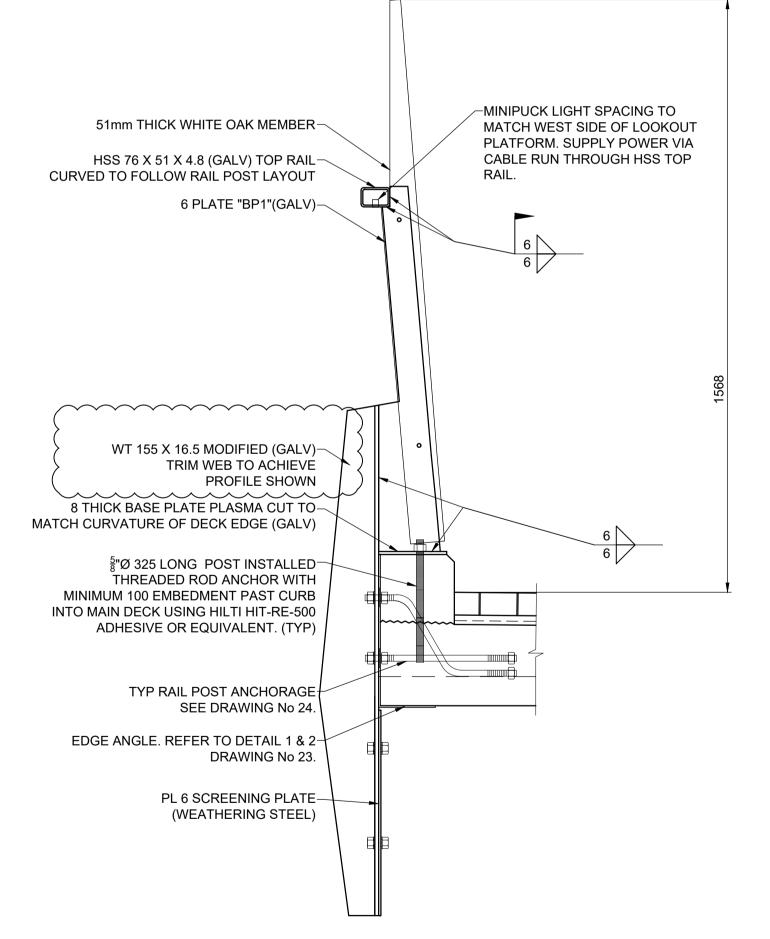
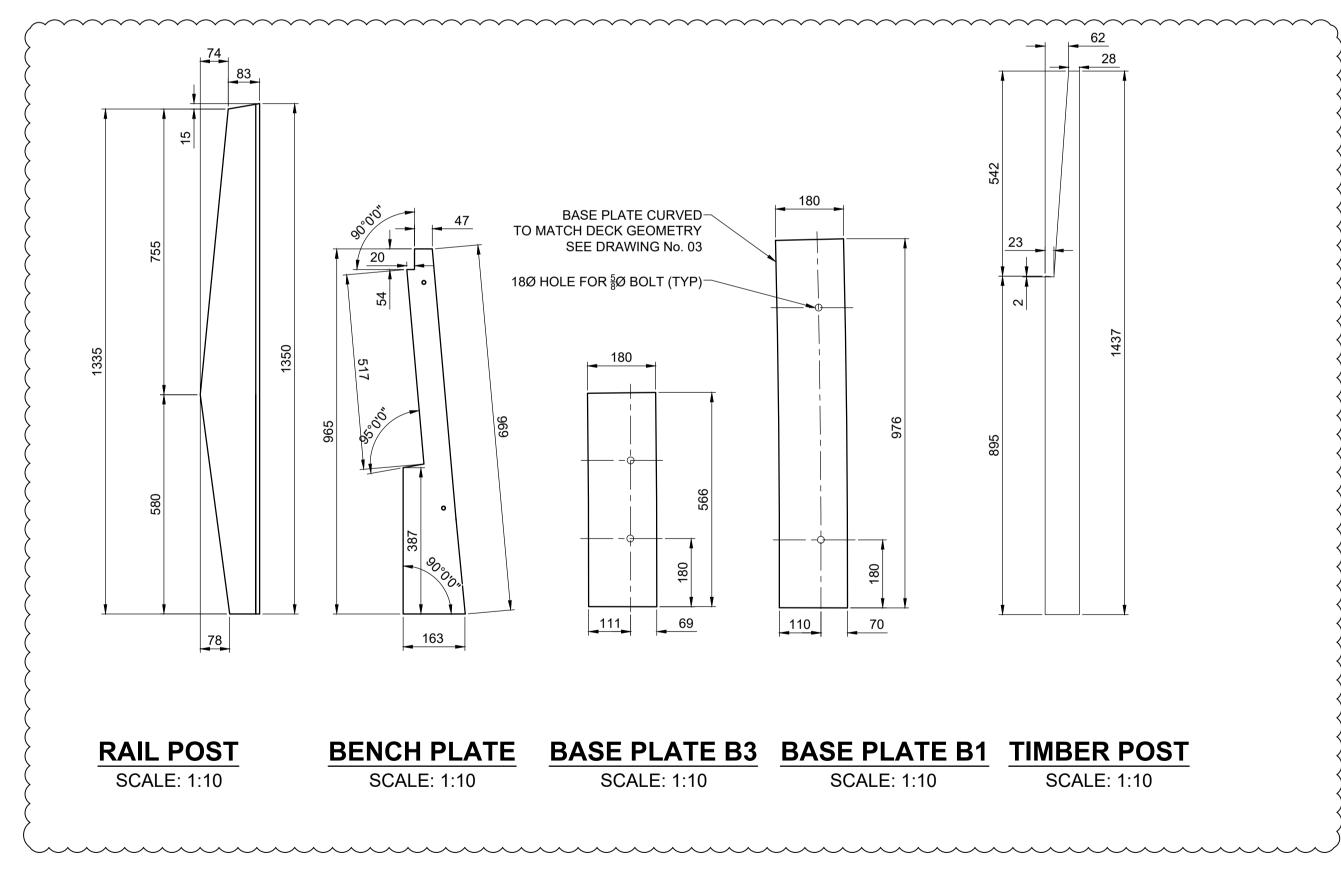


\_\_\_\_\_

(	BENCH SEGMENT ELEVATIONS							
	SEGMENT	LOCATION	BRIDGE CONTROL LINE	STATION	OFFSET FROM CONTROL LINE (mm)	BRIDGE DECK ELEVATION (m)	FRONT OF BENCH SEAT ELEVATION (m)	
>	1	WP1	BCL 1	2+190.863	4150	230.914	231.414	
$\left\langle \right\rangle$		WP2	BCL1	2+184.094	4150	230.980		
$\left\langle \right\rangle$	2	WP3	BCL 1	2+182.922	4150	230.992	231.492	
		WP4	BCL 1	2+179.557	4150	231.026	231.492	

angle NOTE: BRIDGE DECK ELEVATIONS ARE TO TOP OF FINISHED SURFACE (TOP OF PRECAST CONCRETE PAVERS)







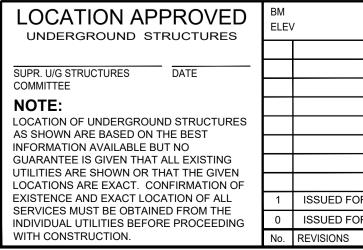
NOTE: WT SECTIONS, RAIL POSTS, AND WOOD ATTACHMENTS TO BE SET PLUMB

BID OPPORTUNITY No. 754-2017

CITY DRAWING NUMBER



METRIC WHOLE NUMBERS INDICATE MILLIMETRES DECIMALIZED NUMBERS INDICATE METRES



BM ELEV				MORRISON HERSHFIELD				PROFESSIONAL'S SEAL  PROFESSIONAL'S SEAL  A PROFESSIONAL'S SEAL  A PROFESSIONAL'S SEAL		
					DESIGNED BY DRAWN	TN	CHECKED BY  APPROVED BY	AF BE	FATHI Member 41159	
	1 0	ISSUED FOR ADDENDUM 1 ISSUED FOR TENDER	17/10/27 17/10/13	DAN DAN	HOR SCALE VERT SCALE	AS SHOWN AS SHOWN	RELEASED FOR CONSTRUCTION		CONSULTANT FILE NAME 5170563 - DD22 - Bench PL.dwg	
L	No.	REVISIONS	YY/MM/DD	BY	DATE	17/10/13	DATE			



THE CITY OF WINNIPEG PUBLIC WORKS DEPARTMENT **ENGINEERING DIVISION** 

**TACHE PROMENADE** 

TREETOP LOOKOUT

B250-17-55 OF 55 SHEET 70 DRAWING No. LOOKOUT PLATFORM BENCH & RAIL 1