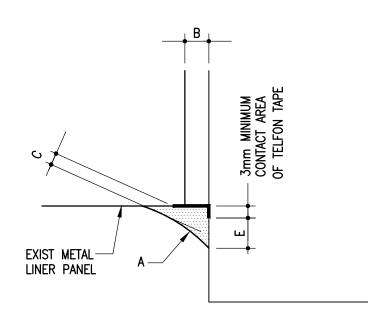


* FOR JOINT MORE THAN 3mm



* FOR JOINT LESS THAN 3mm

A TYPICAL JOINT DETAILS - S4.3 SCALE: NTS

A - SEALANT (COLOUR CHOSEN BY CITY OF WINNIPEG)
B - JOINT WIDTH (16mm ± 3mm)
C - SEALANT DEPTH (3mm MINIMUM, 10mm MAXIMUM)
D/E - SEALANT CONTACT DEPTH (MINIMUM 6mm)
F - BACKER ROD OR BOND BREAKER TAPE

NOTE: RATIO OF B:C SHOULD BE 2:1 MINIMUM

NOTES:

1. COMPLETELY REMOVE ALL EXISTING SEALANT FROM PRECAST

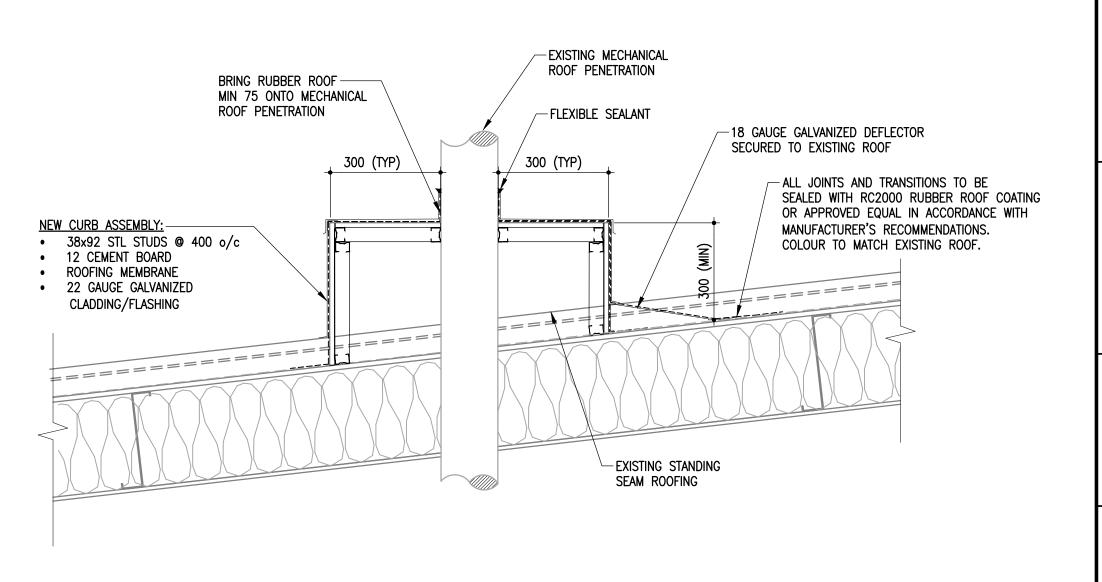
PANELS AND METAL FRAMES.
2. CLEAN JOINT SURFACES IN ACCORDANCE WITH SPECIFICATIONS.

3. INSTALL MANUFACTURER APPROVED PRIMER.4. INSTALL NEW CLOSED CELL BACKER ROD OR BOND BREAKER

TAPE AS JOINT WIDTH PERMITS.
5. INSTALL CONTINUOUS BEAD OF SEALANT IN ACCORDANCE WITH

DRAWINGS AND SPECIFICATIONS.

6. REFER ALSO TO SPECIFICATION FOR A COMPLETE LIST OF METHODS AND MATERIALS.

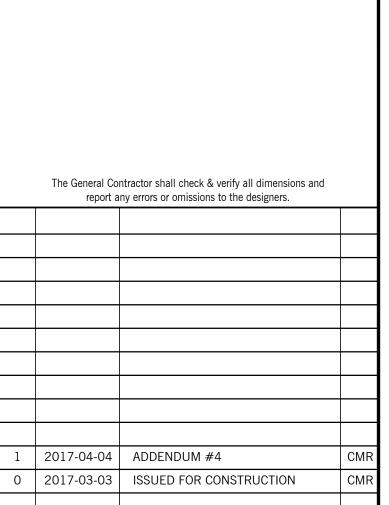


NEW CURB AT TYPICAL

ROOF PENETRATION

SCALE: NTS


30 LOCATIONS THUS



Certificate of Authorization
Crosier Kilgour & Partners Ltd.

No. 235 Date: <u>2017-03-03</u>

Issue/Revision



Consultant

Date

300-275 Carlton Street Winnipeg, Manitoba R3C 5R6 T 204. 943. 7501 F 204. 943. 7507



DAKOTA COMMUNITY CENTRE
BUILDING ENVELOPE UPGRADES

1188 DAKOTA STREET WINNIPEG, MB

SECTIONS AND DETAILS

File Date 2016-0794 2017-03-03

Design CMR RBC/RJM

Revision Sheet No.

S4.