General Notes

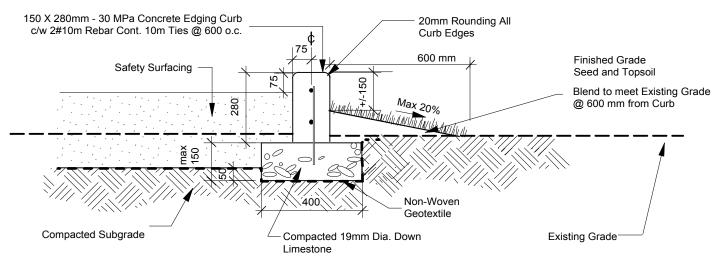
- All concrete edging must be chamfered.
- Concrete must be smooth on all sides
- Concrete to be placed as per CW 3310.

Drawing Title:

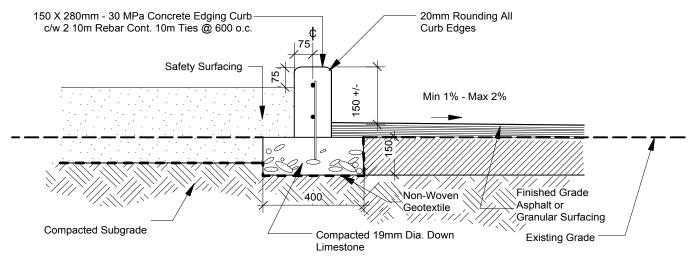
CONCRETE PLAYSURFACE EDGING DETAIL

Drawing No:

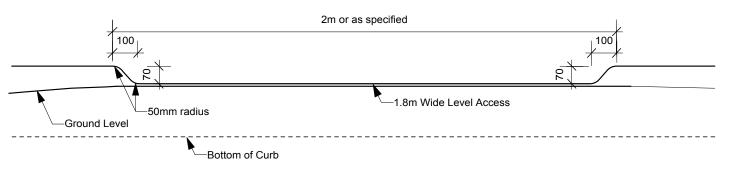
SCD-643



CROSS SECTION - SOD EDGE



CROSS SECTION - HARD SURFACE EDGE



CURB ACCESSIBLE ENTRANCE

DIMENSIONS SHOWN ARE IN MILLIMETRES UNLESS OTHERWISE SPECIFIED

REVISION: 2

DATE: January 3, 2013

SCALE: NTS DRAWN BY: SP The City of Winnipeg

Planning, Property and Development Department

Planning and Land Use Division

Unit 15 - 30 Fort Street, Winnipeg, MB, R3C 4X5

