Bid Opportunity 475-2018

Upgrades to the Metro Route 20 and Metro Route 90 Underpass Pumping Stations

Appendix F

Metro Route 20 Underpass Pumping Station – Pump Photos

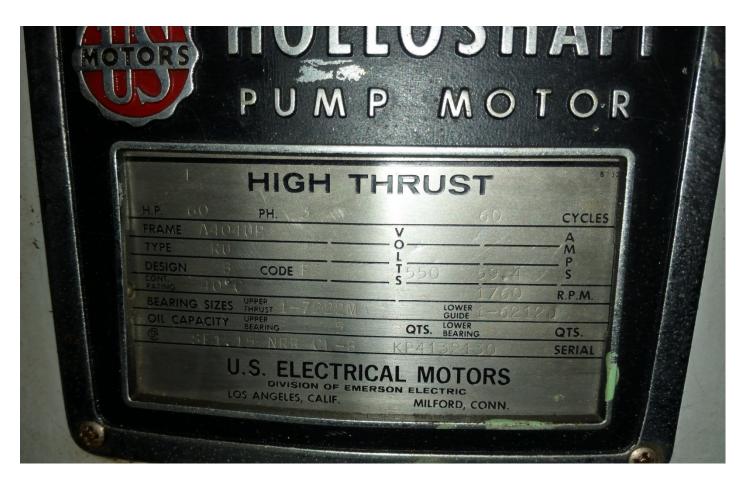


Figure 1 - Motor Nameplate



Figure 2 – Pump Nameplate



Figure 3 – Underside of Foundation Plate




Figure 4 – Pump Discharge



Figure 5 – Discharge Check Valve and Butterfly Valve



Figure 6 – Discharge Check Valve and Butterfly Valve



Figure 7 – Discharge Header



Figure 8 – Station Discharge



Figure 9 – Station Discharge




Figure 10 – Pump Column



Figure 11 – Pump Columns



Figure 12 – Pump Column




Figure 13 – Pump Columns



Figure 14 – Pump Column




Figure 15 – Discharge Header Drain




Figure 16 – Discharge Header Drain