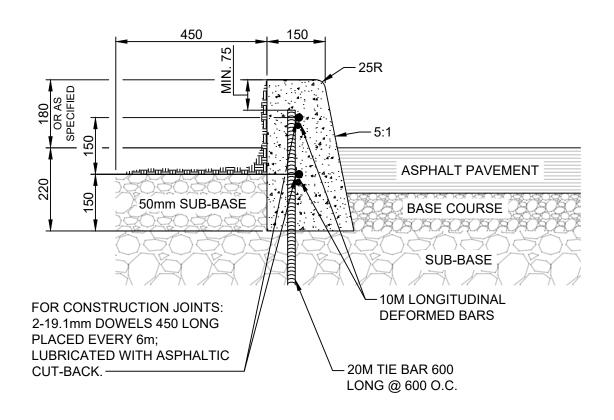
Template Version: 2024 02 01- Const Road Works

APPENDIX 'B' VARIOUS CURB FOR ASPHALT PAVEMENT

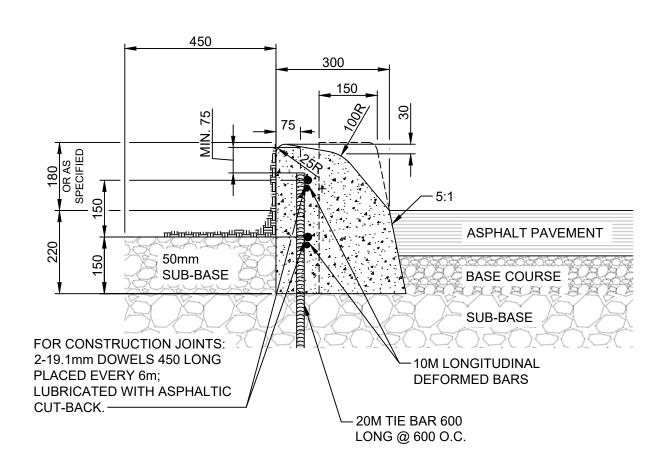


NOTES:

- 1. TRANSVERSE SAW CUT EVERY 3m OR AT PAVEMENT JOINTS
- 2. TRANSVERSE SAW CUTS ARE TO BE A MAXIMUM DEPTH OF 25mm

DIMENSIONS IN MILLIMETRES

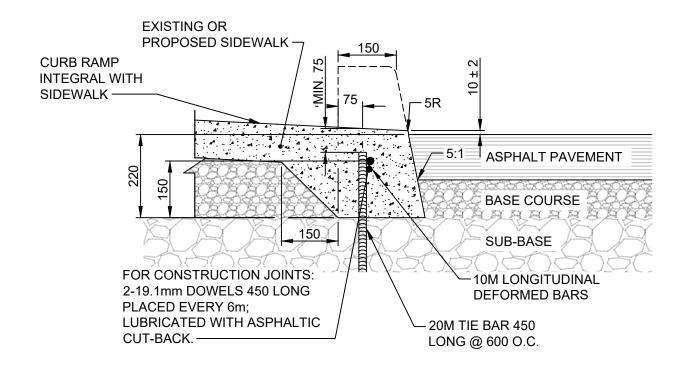
| THE CITY OF WINNIPEG Winnipeg PUBLIC WORKS DEPARTMENT | Revisions | | |
|---|--|----|--|
| | | | |
| Reference Spec. No. CW 3325 | | | |
| | No. Date Description | Ву | |
| BARRIER CURB FOR ASPHALT PAVEMENT | Designed By: Drawn By: Scale : R.B. N.T.S | ; | |
| | Checked By: B.K. Date: 2024-03-19 Drawing No | | |
| | Approved: PAVEMENT MANAGEMENT BRANCH DRAF | | |



NOTES:

- 1. TRANSVERSE SAW CUT EVERY 3m OR AT PAVEMENT JOINTS
- 2. TRANSVERSE SAW CUTS ARE TO BE A MAXIMUM DEPTH OF 25mm

DIMENSIONS IN MILLIMETRES Revisions THE CITY OF WINNIPEG Winnipeg PUBLIC WORKS DEPARTMENT Reference Spec. No. CW 3325 No. Date Description Ву Drawn By: Scale: Designed By: A.G. R.B. N.T.S MODIFIED BARRIER CURB Checked By: Date: Drawing No. FOR ASPHALT PAVEMENT B.K. 2024-03-19 **SD-200B** Approved: **DRAFT** PAVEMENT MANAGEMENT BRANCH



NOTES:

- 1. TRANSVERSE SAW CUT EVERY 3m OR AT PAVEMENT JOINTS
- 2. TRANSVERSE SAW CUTS ARE TO BE A MAXIMUM DEPTH OF 25mm

DIMENSIONS IN MILLIMETRES Revisions THE CITY OF WINNIPEG Winnipeg PUBLIC WORKS DEPARTMENT Reference Spec. No. CW 3325 Description Ву No. Date Drawn By: Scale: Designed By: A.G. R.B. N.T.S **CURB RAMP FOR** Checked By: Date: Drawing No. ASPHALT PAVEMENT B.K. 2024-03-19 **SD-200D** Approved: **DRAFT** PAVEMENT MANAGEMENT BRANCH